# Continuing Studies on an Unknown Virus of Sunflower in Nebraska

R. Harveson, University of Nebraska, Panhandle REC, Scottsbluff, NE; T. Gulya (retired), USDA-ARS, Northern Crop Science Laboratory, Fargo, ND; M. Al Rwahnih, University of California, Davis, CA; A. Karasev, University of Idaho, Moscow, ID; S. Lenardon, CIAP-INTA, Cordoba, Argentina; T. Tian, California Dept. of Food and Agriculture, Sacramento, CA

# Unknown Virus Disease Summary

- Plants with virus-like symptoms were observed in 2010, 2011, and 2014 consisting of stunting, ringspots, and mosaic or mottle-type symptoms
- Symptoms were first observed each year in early to mid-July from commercial fields except 2014 but faded over time
- Late in the 2011 and 2014 seasons, leaf symptoms on field-infected plants exhibited bright yellow ringspots on upper leaves
- Similar symptoms seen in greenhouse







## Greenhouse Inoculations

- Mechanical transmission was successfully performed multiple times from infected field plants to seedlings in the greenhouse in both years
- New symptoms on inoculated seedlings appeared 10-15 days after inoculation, and began as small chlorotic spots followed by ring spots in some inoculated plants
- Greenhouse symptoms tended to fade over time like those of the field symptoms








# **Yield Reduction Potential - 2011**



# Diagnostic Efforts

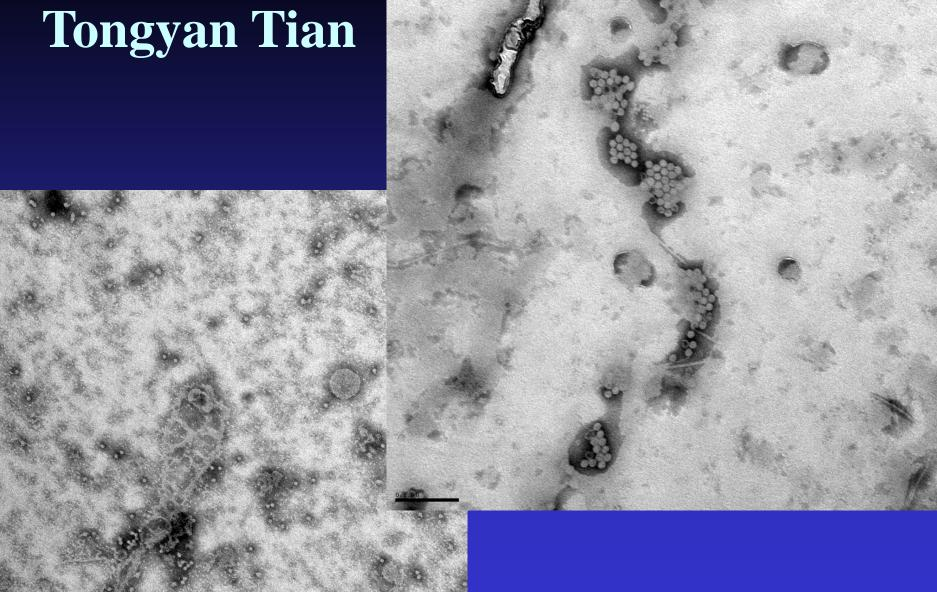
- Flexuous rod particles observed in EM from initial samples collected from 2010 field but negative for SuMV with serological (ELISA) and DNA (RT-PCR) methods (A. Karasev, University of Idaho, Moscow, ID)
- Inoculated samples from 2011 field also tested negative for SuCMoV by collaborators in Argentina (S. Lenardon)
- Lost these two cultures in the greenhouse

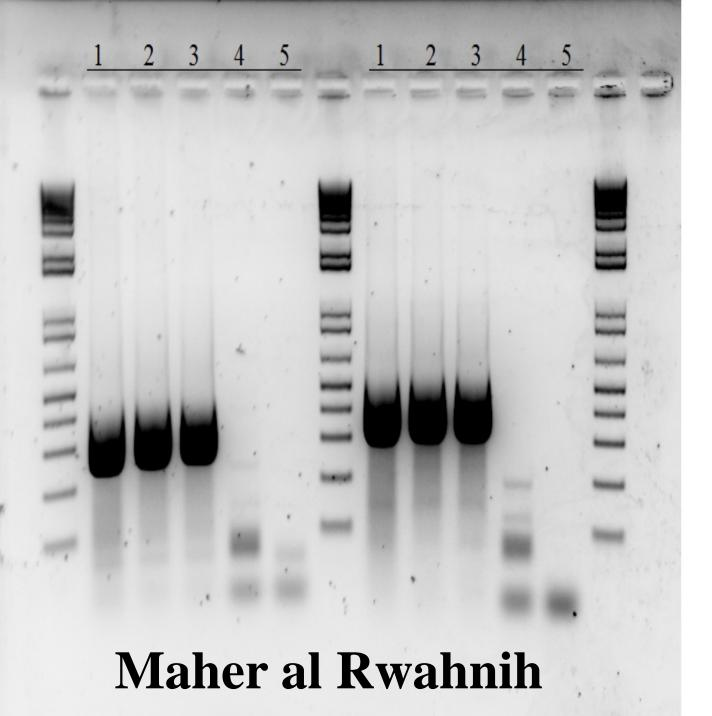
# September 2014











### Key

- 1: Original Sunflower Sample
- 2: Plant Inoculated on 8/23
- 3: Plant Inoculated on 9/24
- 4: Uninfected Healthy Control
- 5: Water








# Virus Culture Maintenance















# What We Know

- Infectious agent easily mechanically transmitted
- Fortunately was not economically damaging overall small areas of fields affected
- Severe reductions were observed on affected plants – severe stunting and reduced seed head sizes
- Symptoms tended to fade over time yet still remained infective

# What We Know

- Polyhedral virus (Tongyan Tian) EM
- Next generation sequencing PCR (Maher al Rwahnih) - the virus has been determined to be in the family tombusviridae
  - Soilborne viruses with no known vectors
- New virus never before reported
- Similar symptoms from alley never transmitted in greenhouse and did not match with field samples (something different?)

# Future Investigations

- Characterize new virus pathogen
- Mechanism for spread-
  - -Seedborne?
  - -Insect vector?
  - -Survival?
- Virus complex two (or more) different pathogens?

# Thank you! Questions?